#### **Biggs Unified School District**

### Local Control Funding Formula and Local Control Accountability Plan

# Local Control Accountability Plan

# Support and Intervention



#### A Gift of More Local Control

# **Local Control Accountability Plan (LCAP)**

 Adopted on or before July 1, 2014.

LCAP

SBE-adopted

# •Three-year plan, annually updated.

Much like an LEA Plan, the LCAP

**Describes both of the following**:

- 1. Annual goals, for all pupils to be achieved for each of the state priorities and for any additional local priorities.
- 2. Specific actions the school district will take during each year to achieve the goals.



#### Figure 9

#### Student Subgroups to Be Included in Local Control and Accountability Plans

#### Racial/Ethnic Subgroups:

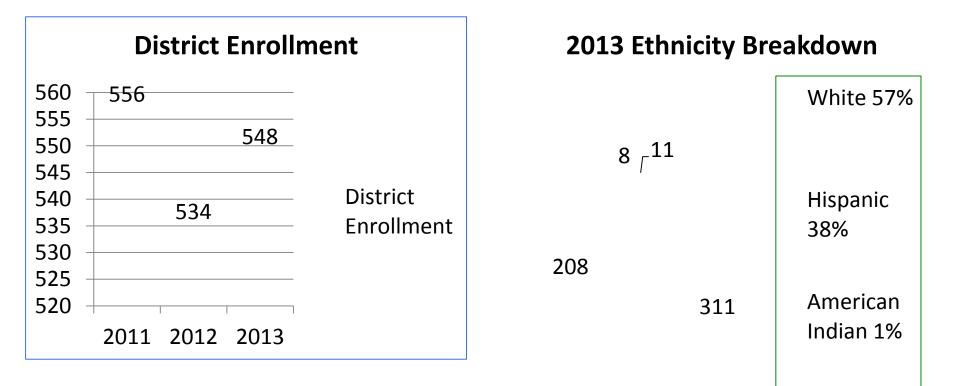
Black or African American American Indian or Alaska Native Asian Filipino Hispanic or Latino Native Hawaiian or Pacific Islander White Two or more races

#### Other Subgroups:

Socioeconomically disadvantaged students English learners Students with disabilities Foster youth "Numerically Significant"

- At least 30 valid scores.
- For foster
  youth, 15 valid
  scores.

#### **District Demographics**



African

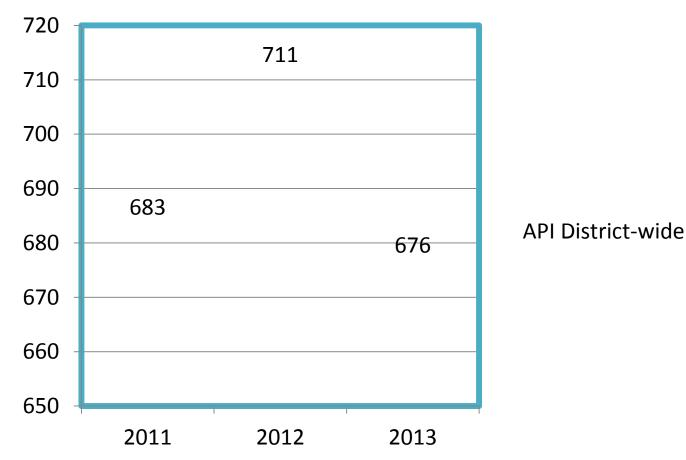
2%

American

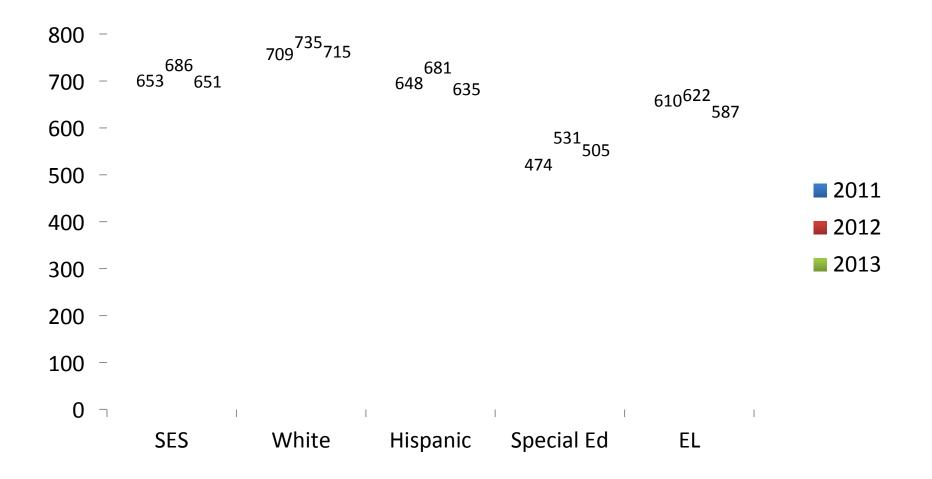
Subgroup Enrollment: 2013 Socioeconomically Disadvantaged (SES): 191 English Learners: 80 Foster Youth: 10 Special Education: 65

#### Academic Performance Index (API)

#### **API District-wide**



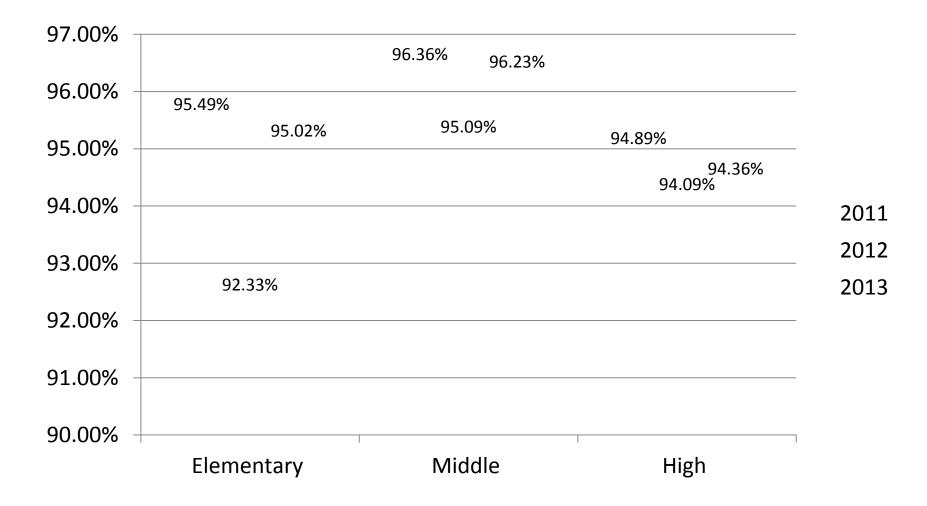
#### API by Student Group

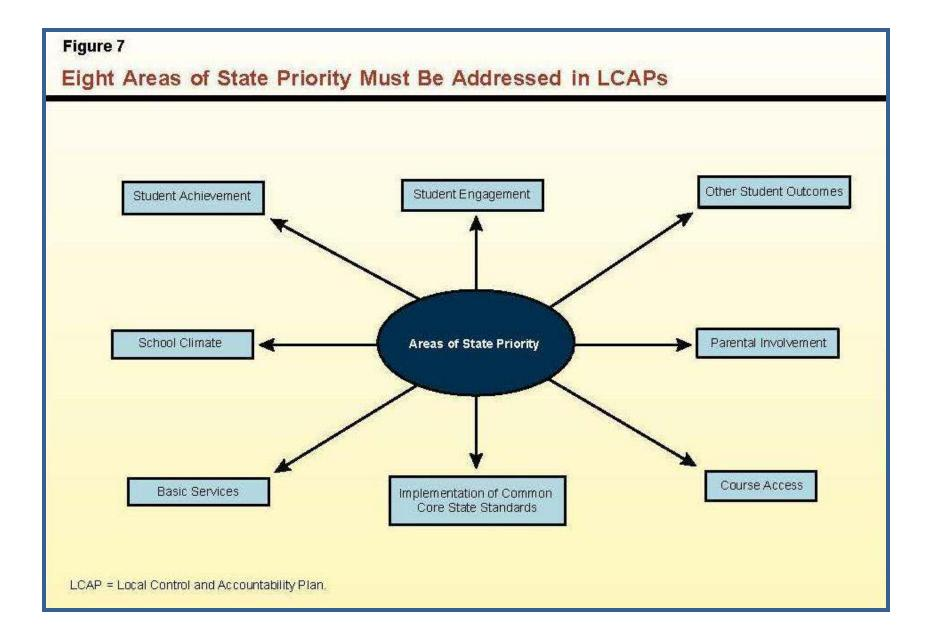


#### API by School

1000 -				
900 -	844 847 863			_
800 -		700 717		_
700 -		667	671 680 666	-
600 -				2011
500 -				2011
400 -				2013
300 -				-
200 -				-
100 -				-
0 -	1		1	٦
	Richvale Elem	Biggs Elem	Biggs High School	

#### **Student Attendance Rates**





The following slides explain the state LCAP priorities in more detail...

# **1. Basic Services (Williams)**

Teachers appropriately assigned and fully credentialed.

Student access to standards-aligned instructional materials.

School facilities maintained in good repair.

#### **2. Implementation of State Standards**



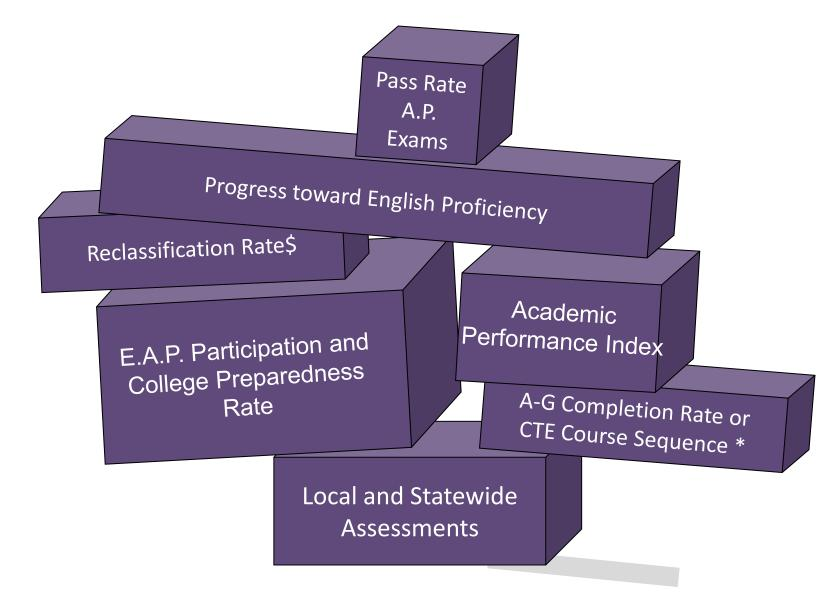
#### **3. Parental Involvement**

Parent advisory committee.

English learner parent advisory committee.

Notify members of the public and hold at least one public hearing.

#### 4. Student Achievement as measured by:



# 5. Student Engagement as measured by:

School attendance rates. Chronic absenteeism rates. Middle school dropout High school dropout rates High school graduation rates.

# **6. School Climate as Measured by:** Pupil suspension rates. Pupil expulsion

rates.

Classroom referrals and suspensions.

#### 7. Access to Courses

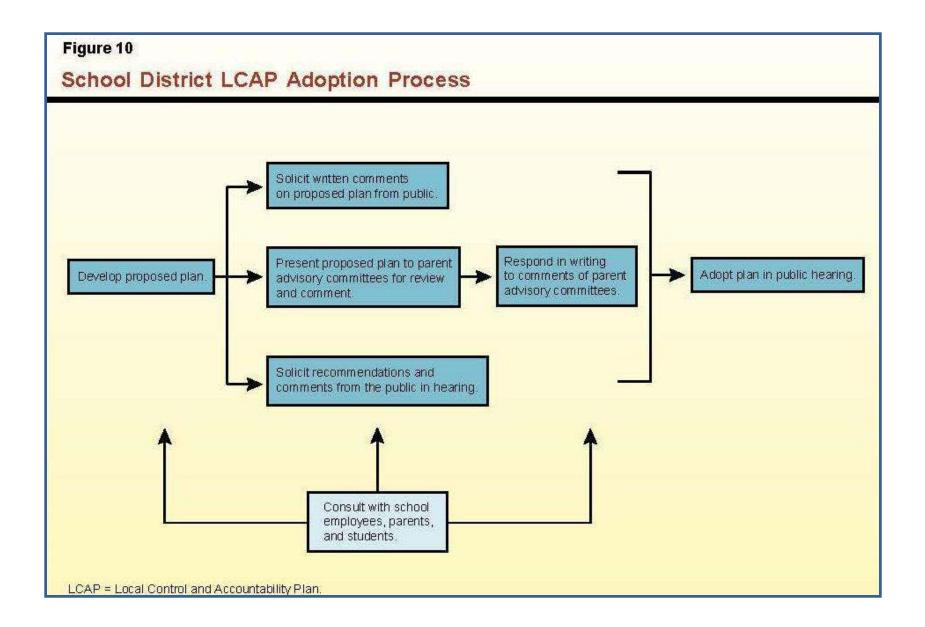
The extent to which pupils <u>have access to,</u> <u>and are</u> <u>enrolled in</u>, a broad course of study

# 8. Other Student Outcomes for example:

CAHSEE pass rates. AVID Completion. Advanced placement enrollment. EAP conditionally ready rate.

#### **Staff Participation and Input it Vital...**

#### **Public Meeting for Approval**




#### Pause and Reflect

• What questions or comments do you have about LCAP components. What about the plan works for you? What's problematic?

 What other information have you heard that should be shared?

## **District Timeline**



- Update budgets with LCFF revenues and potential revision of expenses.
- Maintain local advisory groups. Parent and community engagement remain an important aspect of planning and accountability under LCFF.
- Maintain Regional Occupational Center and Program (ROC/P), Adult Education, and Home-to-School Transportation investments.
- Calendar events, backward from June meeting for plan and budget approval. (Public hearing, notices for public input, writing sessions, review with stakeholder groups and revision, etc.) Data consistent with SARC format.
- SBE required to adopt template for LCAP by March 31, 2014
- June 2014, LEA Board Approval

Must be reviewed at board meeting prior to approval at subsequent board meeting.

• Plan due July 1, 2014

Content vs. Format....start now!

Look for existing data, strategies, and actions in our programs that are successful with eight state priorities. What's missing?

Define our core program. Study what works best for ELs and low performing students. Target LCFF augmentation \$ for these student groups.

Map out CSR over 3 years. Consider what it looks like to add coaches and/or interventions etc. over time. What are personnel needs for '14-15? (March deadline)

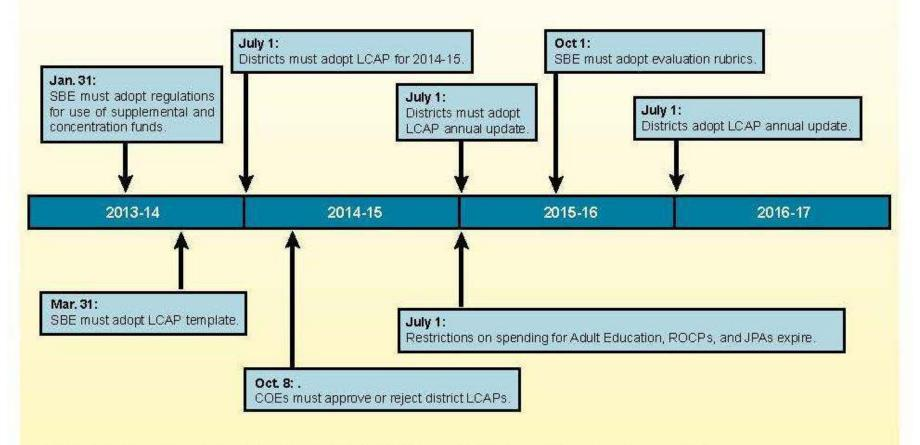
Think Performance-Based Budgeting. What does it look like to plan for and fund performance? Does the strategy work?

Update budget for what works.

#### **Support and Intervention**

#### Figure 14

#### Major Milestones for Implementation of LCFF and LCAPs



LCAP = Local Control and Accountability Plan; SBE = State Board of Education; COE = County Office of Education; ROCP = Regional Occupational Centers/Programs; and JPA = Joint Powers Authority.

#### A Gift of More Local Control